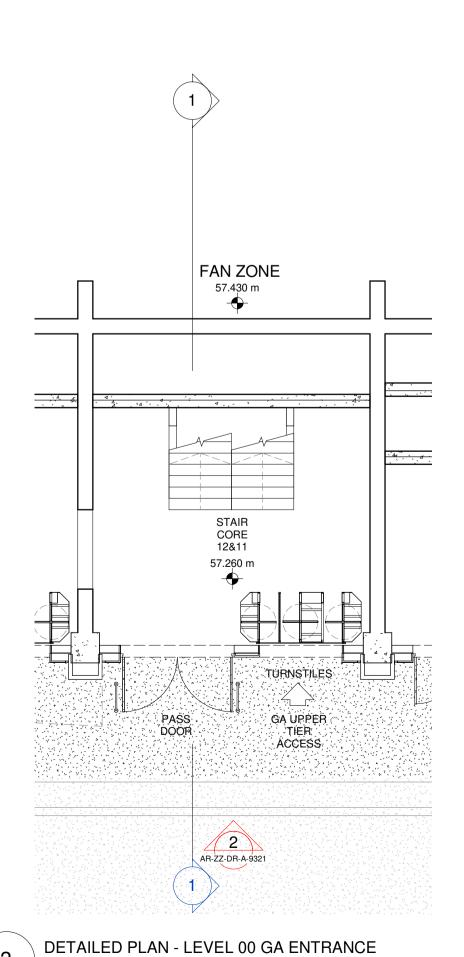
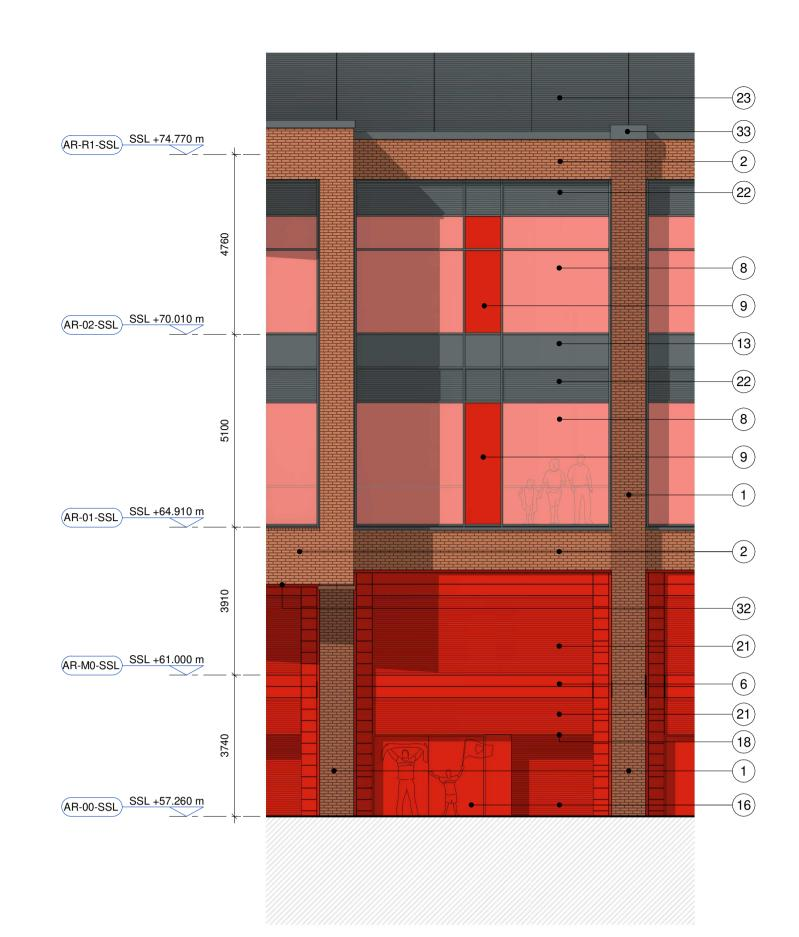


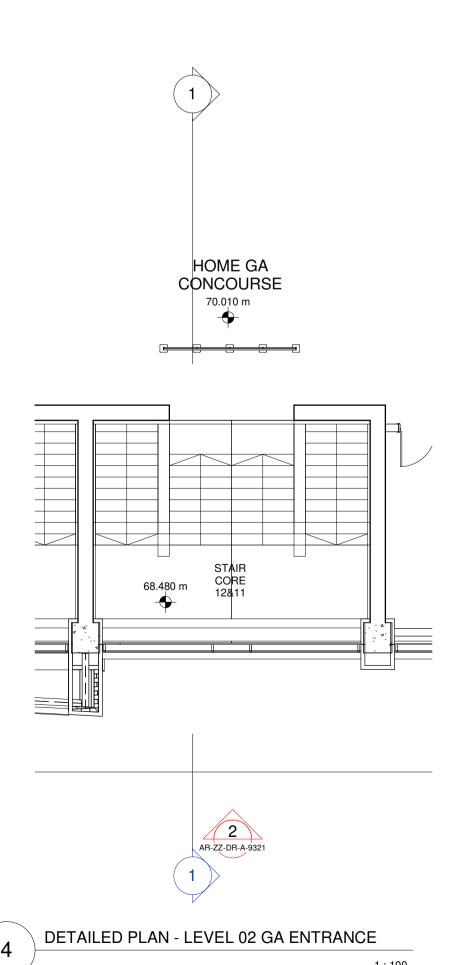
1:100

DETAILED SECTION - GA ENTRANCE





NORTH-EAST ELEVATION - GA ENTRANCE 1:100



Do not scale this drawing or associated computer digital data, and use figured dimensions only. All dimensions are in millimetres and levels in metres unless noted otherwise.

All dimensions should be checked on site prior to works commencing.

Any discrepancies or items where dimensions cannot be determined should be reported to KSS. Revision clouds on drawing refer to changes against previous revision.

DRWN CHKD

AP JF

JTT JT

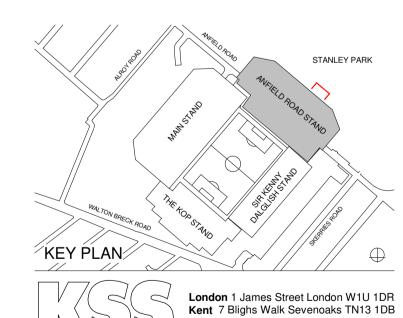
REVISIONS REV DATE DESCRIPTION P1 13.03.20 DRAFT-PLANNING ISSUE P2 26.03.20 PLANNING ISSUE

GENERAL NOTES AND LEGEND

NOTE: FOR ALL LANDSCAPE PROPOSALS REFER TO LANDSCAPE ARCHITECTS DRAWINGS

MATERIALS KEY

- DARK RED FACING BRICK IN STRETCHER BOND WITH SPECIAL BRICK SPLAYS AND MATCHING COLOUR MORTAR
- RED FACING BRICK IN STRETCHER BOND WITH SPECIAL BRICK SPLAYS AND MATCHING COLOUR MORTAR
- 3 BRICK FEATURE PANEL RECESSED BRICK PATTERN
- LFC CLUB CREST PANEL WITH POWDER COATED 4 FINISH - RAL 9006 SILVER METALLIC WITH RECESSED STRETCHER BRICK DETAIL FEATURE PANEL BEHIND
- RECONSTITUTED SANDSTO HOSPITALITY ENTRANCE RECONSTITUTED SANDSTONE DETAILING TO
- 6 METAL RAINSCREEN CLADDING V COATED FINISH RAL 3020 RED METAL RAINSCREEN CLADDING WITH POWDER
- SINGLE CLEAR GLAZED CURTAIN WALLING TO CENTRAL PANELS & POWDER COATED CAPPING TRIMS PAI 7012 CREY TRIMS - RAL 7012 GREY
- 8 SINGLE GLAZED CURTAIN WALLING WITH GRADED RED BACK DOT MATRIX FRITTING & POWDER COATED CAPPING TRIMS RAL 7012 GREY
- SINGLE RED TINTED GLAZED CURTAIN WALLING WITH 9 SINGLE RED TINTED GLASED CONTAIN WALLING
 RED BACK-PAINTED GLASS TO CENTRAL PANELS & POWDER COATED CAPPING TRIMS - RAL 7012 GREY
- DOUBLE CLEAR GLAZED CURTAIN WALLING TO CENTRAL PANELS & POWDER COATED CAPPING TRIMS RAL 7012 GREY
- DOUBLE GLAZED CURTAIN WALLING WITH GRADED RED BACK DOT MATRIX FRITTING & POWDER COATED CAPPING TRIMS RAI 7012 GREY CAPPING TRIMS - RAL 7012 GREY
- GLAZED GREY BACK-PAINTED SPANDREL PANELS TO MATCH POWDER COATED CAPPING TRIMS RAL 7012 GREY
- DOUBLE GLAZED METAL EXTERNAL DOORS WITH DOUBLE GLAZED METAL EXTERNAL DOORS WITH
 STAINLESS STEEL IRONMONGERY & POWDER
 COATED FINISH - BAI 7012 GREY
- COATED FINISH RAL 7012 GREY
- GENERAL ADMISSION METAL TURNSTILES AND EXIT DOORS WITH POWDER COATED FINISH RAL 3020 RED
- SINGLE GLAZED METAL CASEMENT WINDOWS WITH POWDER COATED FINISH RAL 7012 GREY
- METAL LOUVRE SCREEN WITH POWDER COATED FINISH RAL 3020 RED
- METAL LOUVRE PANEL WITH POWDER COATED FINISH TO MATCH CAPPING TRIMS RAL 7012 GREY
- ROOF LEVEL METAL PLANT LOUVRE SCREEN AND SUPPORT FRAME WITH POWDER COATED FINISH RAL 7012 GREY RAL 7012 GREY
- METAL FLUSH SOFFIT CLADDING PANELS WITH POWDER COATED FINISH RAL 3020 RED
- METAL COPING WITH POWDER COATED FINISH RAL 7012 GREY



PROJECT

LIVERPOOL FOOTBALL CLUB

ANFIELD ROAD STAND EXPANSION

DETAILED ELEVATION 2 -NORTH-EAST ELEVATION

Suitability codes to BS1192: S0 W IP, S1 Suitable for Coordination S2 Suitable for Information, S3 Suitable for Review & Comment, **S4** Suitable for Stage Approval, **S6** Suitable for PIM Authorisation, **S7** Suitable for AIM Authorisation, D1 Suitable for Costing, D2 Suitable for Tender, D3 Suitable for Contractor Design, D4 Suitable for Manufacture/Procurement, A1, A2, An, Approved and accepted as stage

complete, **B1**, **B2**, **Bn**, Partially Signed Off, **CR** As Construction Record documentation

FILE REFERENCE

AR-ZZ-DR-A-SK09 SUITABILITY REVISION

SCALE 1:100

REFERENCE 19870-KSS-AR-ZZ-DR-A-9321